Job Number Revision: 0



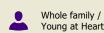


<sup>\*\*</sup>Depending on pump availability, the actual pump supplied may vary from what is shown on the renders. The Water Pump with Hand Wheel is normally available, but please get confirmation from our sales consultant at point of order.



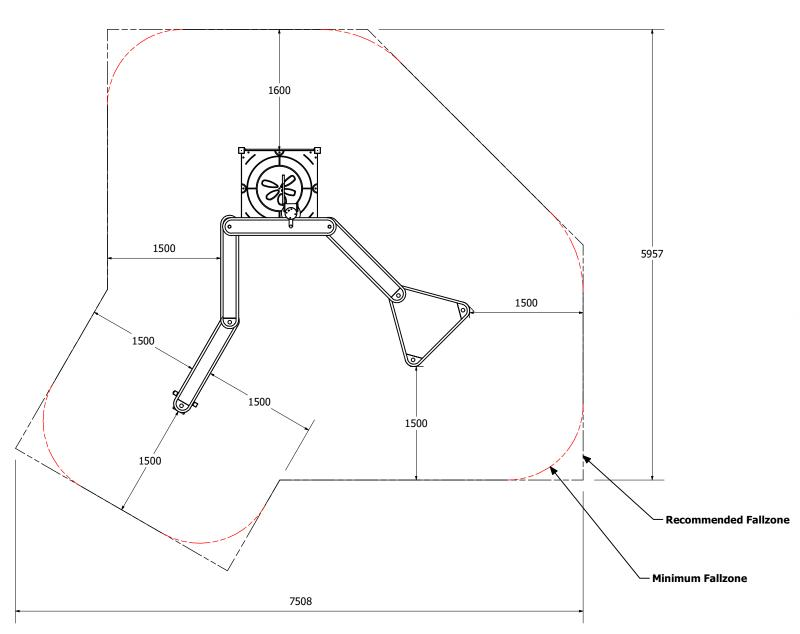




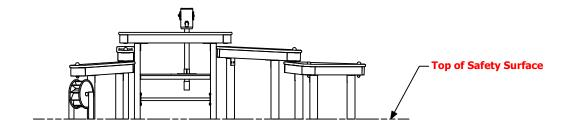


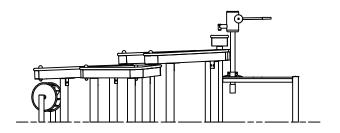












Technical Information	
Main Dimension	7508x5957mm
Total Area	37m2
Max FHOF	595mm
Heaviest Part	
Compliant to	NZS 5828:2015
	AS 4685:2017
	EN 1176:2008

