Job Number Revision: 0





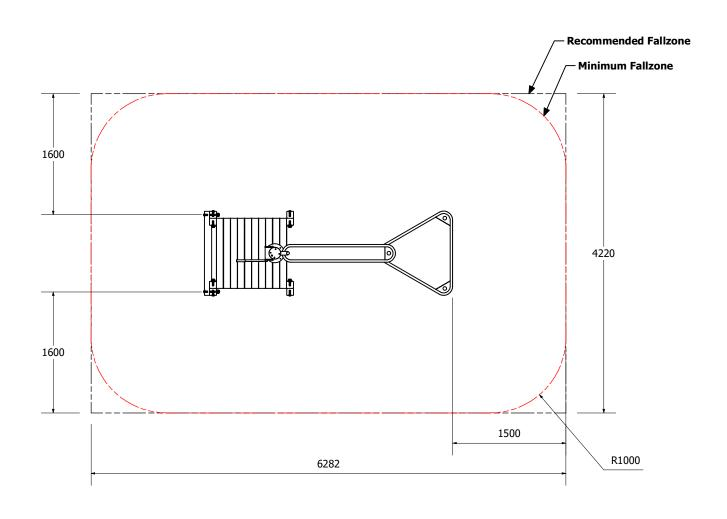
^{**}Depending on pump availability, the actual pump supplied may vary from what is shown on the renders. The Water Pump with Hand Wheel is normally available, but please get confirmation from our sales consultant at point of order.



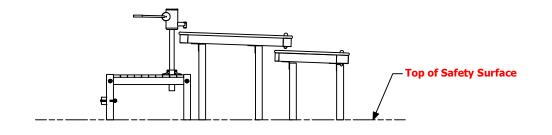
Waterplay Module - MOTP239

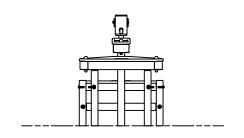












| Technical Information | |
|-----------------------|---------------|
| Main Dimension | 6282x4220mm |
| Total Area | 26m2 |
| Max FHOF | 595mm |
| Heaviest Part | |
| Compliant to | NZS 5828:2015 |
| | AS 4685:2017 |
| | EN 1176:2008 |
| | |





